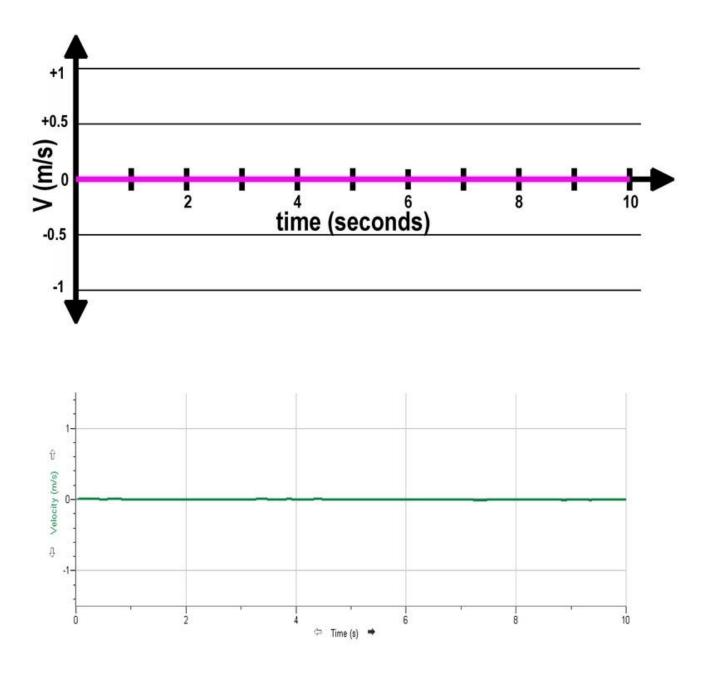
Answer #343

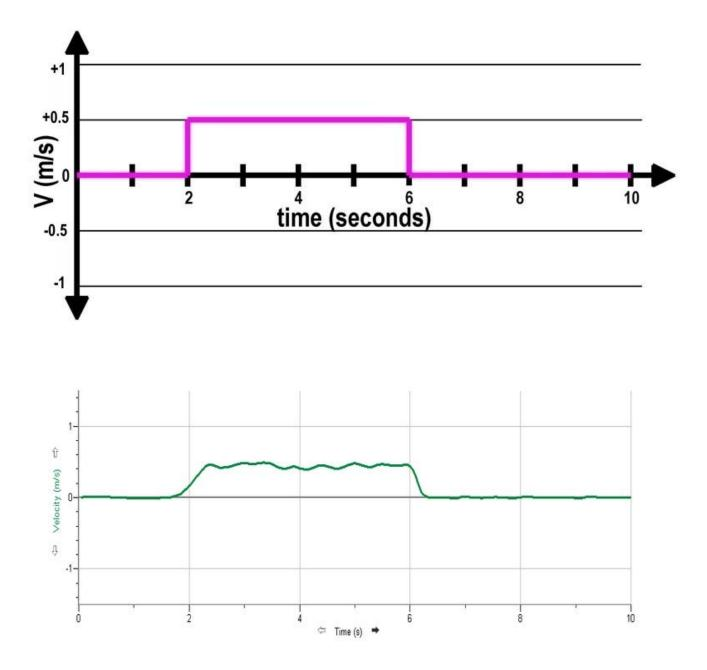
The answers for each of the questions are presented in order; shown for each case as jpeg figures are (1) the graph of v(t) vs. t for each of the questions and (2) the actual experimental graph of v(t) vs. t for each of the questions produced when I move in the appropriate manner. A video of my motion can be seen by clicking your mouse on the experimental v(t) vs. t graph.

Question (a): the answers are Video #1, #2, and #3.

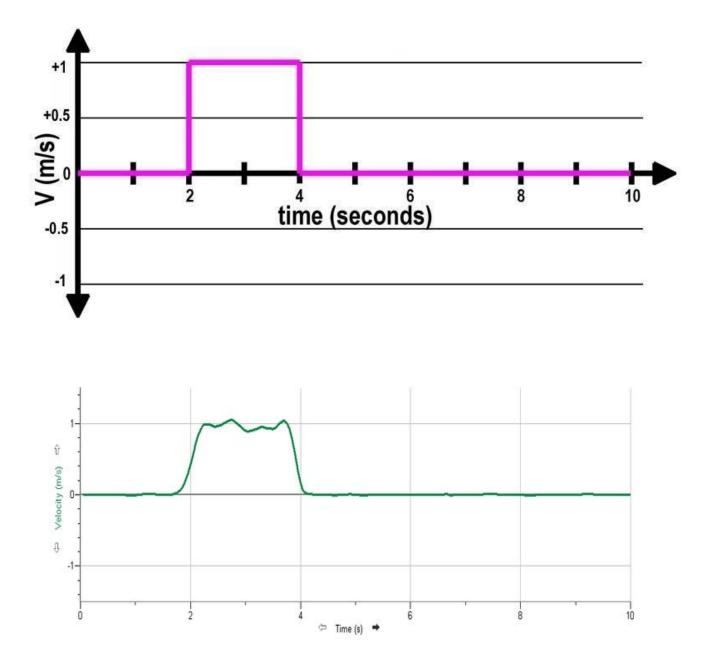




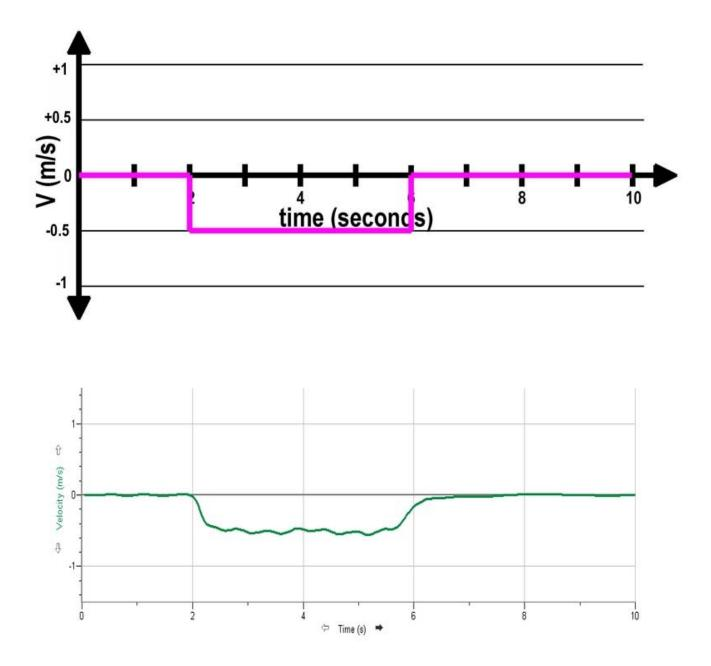
Question (b): the answer is Video #6.



Question (c): the answer is Video #8.



Question (d): the answer is Video #5.



Notice that Videos #1, #2, and #3 are ALL proper solutions to Question (a); Videos #4 and #7 were not correct v vs. t sequences for any of the theoretical curves given.

<u>Question #344</u> is a follow-up to Question #343.

Question of the Week

Outreach Index Page

Lecture-Demonstration Home Page



For questions and comments regarding the *Question of the Week* contact <u>Dr. Richard E. Berg</u> by e-mail or using phone number or regular mail address given on the <u>Lecture-Demonstration Home Page</u>.